RESEARCH ARTICLE

Check for updates

Article Info: Received 21 June 2023 Revised 19 February 2024 Accepted 15 April 2024

Corresponding Author: Febri Arif Cahyo Wibowo Department of Forestry University of Muhammadiyah Malang E-mail: febriarif14@umm.ac.id

Copyright © 2024 Wibowo et al. This is an open-access article distributed under the terms of the Creative Commons Attribution (CC BY) license, allowing unrestricted use, distribution, and reproduction in any medium, provided proper credit is given to the original authors.



Lead Level Analysis in Roots and Leaves of Mangrove Plants *Ceriops tagal* and *Rhizophora apiculata* in Clungup Mangrove Conservation

MEDIA Konservasi

SCIENTIFIC JOURNAL IN CONSERVATION OF NATURAL RESOURCES AND ENVIRONMENT

Febri Arif Cahyo Wibowo^a, Mochamad Chanan^a and Suci Intan Pratama^a

^aDepartment of Forestry, University of Muhammadiyah Malang

Abstract

Indonesia is an archipelago with more water than land, which is battling water and land pollution. One form of pollution is lead which is commonly caused by battery waste, fishing boat activities, diesel waste. One solution is phy-toremediation using hyperaccumulator plants such as mangroves. Mangroves can absorb heavy metals and maintain ecosystem stability. The dominant species in Clungup Mangrove Conservation are Ceriops tagal and Rhizophora apiculata. The objectives of this study were: 1) To determine the level of lead metal (Pb) pollution in mangrove sediments in the area. 2) To determine the levels of lead metal (Pb) in the roots and leaves of mangrove species Ceriops tagal and Rhi-zophora apiculata. 3) To determine the ability of lead metal (Pb) absorption in mangrove plants Rhizophora apiculata and Ceriops tagal. Lead test results in sediments in this area are classified as very low. Lead levels in the roots of Ceriops tagal were higher than Rhizophora apiculata. Pb levels in the leaves of Ceriops tagal were also higher than the leaves of Rhizophora apiculata. Bioconcentration Factor (BCF) values were higher than *Rhizophora apiculata*, but both were categorized as lead removal plants (BCF < 1). The Transfer Factor (TF) value showed a lower value for Ceriops tagal than Rhizophora apiculata, indicating that Rhizophora apiculata has better translocation ability. However, both are categorized as unstable plants (TF < 1). The results of the phytoremedia-tion calculations showed that Ceriops tagal had superior absorption potential compared to Rhizophora apiculata.

Keywords: mangrove, lead, phytoremediation

1. Introduction

Indonesia is an island country with a larger water area than its land, making water and soil pollution a problem that is often encountered in Indonesia. Water amendment could be threatened by human activities, such as garbage disposal, washing, and fishing. These activities produce waste, including Toxic Hazardous Material (HAZMAT). Nursabrina et al. (2021) [1]: Hazardous waste generated from industrial activities in Indonesia reached 44,939,612.36 tons of which 99.80% were managed and unmanaged waste up to 0.2%. The ecological balance of water, air, and soil can be disrupted by hazardous waste carried by rivers to the coast, affecting living organisms and posing a serious threat to marine ecosystems and public health. The impact of water pollution by heavy metal elements, in addition to disrupting marine ecosystems, can also indirectly damage marine biota, phytoplankton death by inhibiting enzyme activity in cell division, inhibiting growth rates and photosynthesis processes, changing or reducing cell volume, and can cause the death of living organisms that live in these waters [2]. Heavy metals from hazardous waste disposal, which are toxic and carcinogenic substances that endanger living things and ecosystems if their concentration is too high, are easily absorbed into the marine environment and pollute it. Heavy metals that have a negative impact on water quality include cadmium (Cd), copper (Cu), and lead (Pb) [3]. The Ministry of State for Population and Environment of Indonesia with Dalhousie University, Canada, states that the maximum limit of heavy metals in soil is as follows: Lead (Pb) at 100 ppm ± SE [4]. Lead is a heavy metal usually found in battery waste, fishing boats, and diesel waste. Which is one of the lead metal pollution due to ship ballast water discharge averaging 0.16 kg [5]. Pb is a heavy metal that has many adverse effects on

living organisms, and if marine biota contaminated with heavy metals are eaten by humans, it has a negative impact on humans, especially when the amount exceeds the threshold [6].

Phytoremediation is an environmentally friendly and cost-effective biotechnological approach that uses heavy metal-binding plants (hyperaccumulators) to bind heavy metals in soil. Phytoremediation is a technology used to improve land-use plants [7]. Phytoremediation uses many mechanisms, including degradation, accumulation, dissipation, and immobilization, to degrade, remove, and immobilize pollutants [8]. Hyperaccumulator plants, such as mangroves, can absorb or detoxify harmful contaminants, such as heavy metals, and reduce their concentration in the soil, acting as biofilters that filter, bind, and trap pollution in the wild. Mangrove plants that can phytoremediate the environment will maintain ecosystem stability in the future [9,10]. Mangroves are included in hyperacular plants because they function as natural bioremediation agents and can absorb heavy metals in nature; this function is referred to as biosorption [11]. Examples of physical aspects include keeping the coastline stable, protecting beaches and rivers from erosion and abrasion, and managing toxic waste [12].

Clungup Mangrove Conservation in Tambakrejo Village, managed by the local Sendang Biru community, is possibly affected by carried garbage from river currents, nearby settlements, small harbors, and possibly metal pollution sources. Based on previous literature, it was found to contain Pb in water at a concentration of 0.0015 mg/l in 2022, as well as several other metal elements [13]. Heavy metals can bind to organic matter easily, settle to the bottom of the water, and blend with sediments, so that the heavy metal content in sediments can be higher than that in water [14]. In this study, we used two dominant plant species, Ceriops tagal and Rhizophora apiculata, to determine their phytoremediation capabilities in the Clungup Mangrove Conservation Area, where no similar research has been conducted to improve the management and awareness of lead pollution. Based on the existing problems, the aims and objectives of this research are as follows: 1) To determine the level of lead metal (Pb) pollution in mangrove sediments in the Clungup Mangrove Conservation area. 2) To determine the levels of lead metal (Pb) in the roots and leaves of the mangrove species Ceriops tagal and Rhizophora apiculata in the Clungup Mangrove Conservation area. 3) To determine the ability of lead metal (Pb) uptake ability of the mangrove plant species Rhizophora apiculata and Ceriops tagal.

2. Research Methodology

2.1 Time and Location

The research was carried out for two months, from February 20th to March 31st, in the Clungup Mangrove Conservation with an area of 77.7 ha, in Tambakrejo Village, Sumbermanjing Wetan District, Malang (Figure 1). The sample testing and analysis of the research results were performed at the Unisma Integrated Laboratory.

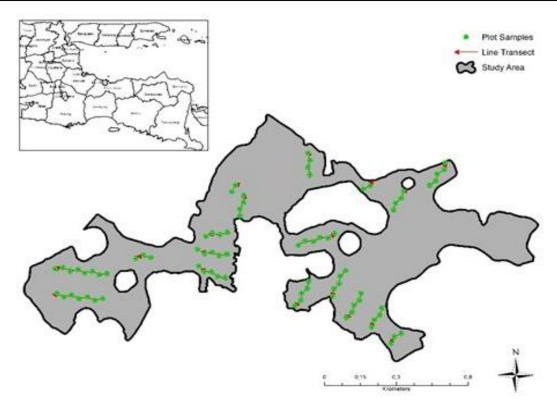


Figure 1. Research sampling points on Clungup Mangrove Conservation (CMC)

2.2 Sampling Method

The sampling method used a Line Transect with a plot area of 10×10 m for trees separated by 20m between plots along the transect line, and the distance between transect lines was 100m.

$$\Sigma plots = \frac{Total areal \times sampling intensity}{Total plots \times 100\%}$$
(1)

$$\Sigma plots = \frac{77.7 \times 1\%}{0.01 \times 100\%}$$
(2)

$$\Sigma plots = 77,7 \tag{3}$$

The sampling intensity is the ratio of the number of units of the measuring plots to the number of population units. Therefore, from the needed plot 77,7 is rounded up to 78 sample plots. The determination and length of the transect line is adjusted to the length of the mangrove area from the shoreline to the deepest limit of the area or the lowest tidal area [15].

Each plot used purposive sampling for sampling by considering the research based on the samples needed (sediment, root, and leaf). Based on the transect plot line used from each plot, it was necessary to collect some of the necessary samples, including sediment, root, and leaf samples. The shape and technique of plotting are shown in Figure 2, Line Transect Design.

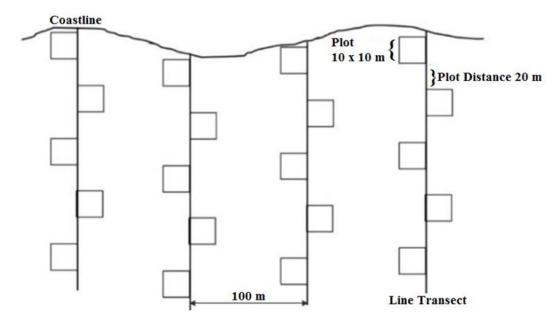


Figure 2. Line transect design

Based on the transect plot line used in each plot, the samples used were as follows.

a. Sediment samples

Composite sediment samples were obtained by combining samples from each sampling plot of ± 5 g at a depth of 10 cm. Surface samples are considered less representative because they always fluctuate and are easily eroded during high and low tides; therefore, samples taken from a certain depth are considered more representative at each observation point [16].

b. Root samples

Three root samples were taken 3 pieces per plot under the condition that the roots were submerged in the soil, so in total, there were 3 × 78 samples per species. Mangrove tree roots can absorb heavy metals in seawater because they are submerged in water at high tide [17].

Leaf samples were collected from 10 old leaves from each plot for each species. The period in question is when older leaves grow perfectly so that they have a higher absorption rate than younger leaves [18].

Sample analysis was performed using atomic absorption spectrophotometry (AAS). Stages that need to be done before analyzing the samples included:

a. Sample preparation

The sediment samples were prepared by drying at 105°C for 24 h. The roots and leaves were chopped and then baked at the same temperature for 4 h. The dried samples were pulverized into powder. The purpose of drying is to remove water until the weight is constant [19].

b. Measurement of Pb concentration of the sample

A dried and sieved sample was taken as much as 0.5 grams and then put into a beaker glass, 5 ml of concentrated HNO3 was added then homogenized. The beaker glass was then closed and slowly boiled using a hot plate at a temperature of 95 degrees C, and the volume of the solution when 15 to 20 ml remains. After cooling, 10 ml of HNO3 and concentrated HCLO4 homogenize the solution again, heat the solution until the HCLO4 vapor disappears, and then wait until it cools and add 50 ml of distilled water. Filter the solution while rinsing with distilled water until the filtrate volume is 100 ml then homogenize [20]. The absorbance of the sample filtrate was measured using AAS (Atomic Absorption Spectrophotometry) at a specific wavelength of λ 283.3 nm for lead metal (Pb) [21].

2.3 Phytoremediation

Indicators that could be used to determine the phytoremediation ability of these types were calculated according to Rachmawati (2018) [22] and Tangahu et al. (2011) [23], with the observed variables:

a. The bioconcentration factor (BCF) is used to measure the ability of plants to absorb or accumulate heavy metals from a substrate.

$$BCF = \frac{Heavy \ metal \ concentration \ in \ roots}{Sediment \ heavy \ metal \ concentration}$$
(4)

Criteria: BCF > 1: Accumulator; BCF = 1: Indikator; BCF < 1: Excluder

b. The translocation Factor (TF) indicates the ability of plants to translocate heavy metals from the roots to the upper parts of the plant (stems or leaves).

$$TF = \frac{\text{Heavy metal concentration in leaves}}{\text{Heavy metal concentration in roots}}$$
(5)

Criteria: TF < 1: Phytostabilization; TF > 1: Phytoextraction

c. Phytoremediation (FTD) is the difference between BCF and TF, and is used as an indicator of the plant absorption ability of heavy metals [24].

The analysis used in this study was qualitative, and descriptive analysis was used to analyze data from Atomic Absorption Spectrophotometry (AAS) and phytore-mediation calculation data (TF, BCF, FTD). Data from measurements of lead metal levels in the roots and leaves of *Ceriops tagal* and *Rhizophora apiculata* were analyzed.

Table 1. Caption of a table (Word style: MK Caption of tables). The font used was Cambria (size: 9 pt. Please refrain from manually creating a figure caption; kindly utilize the "Insert Caption" tool available in Microsoft Word.

No.	Tree species	Family	Group	Feed distance (m)
1	Ficus elastica	Moraceae	А	0.0
2	Sterculia macrophylla	Malvaceae	С	9.0
3	Octomeles sumatrana	Moraceae	С	10.0
4	Artocarpus elasticus	Tetramelaceae	С	0.7
5	Sterculia oblongata	Malvaceae	А	0.0
6	Pterospermum javanicum	Malvaceae	А	7.0
7	Schima walichii	Theaceae	D	0.5
8	Shorea sp.*	Dipterocarpaceae	D	8.0
9	Artocarpus elasticus	Moraceae	А	0.0
10	Ficus microcarpa	Moraceae	В	0.0
11	Sterculia macrophylla	Malvaceae	К	0.0
12	Pterospermum javanicum	Malvaceae	К	4.0
13	Dillenia sumatrana	Dilleniaceae	J	0.0
14	Litsea sp.*	Lauraceae	J	4.5

* Note can be added, if necessary, to the bottom of the table. Consider adding note if you need to emphasize something in the table (Calibri 8pt)

3. Results

3.1 Lead contamination level

The Clungup Mangrove Conservation Area is directly adjacent to the fishing port of Sendang Biru Beach and is downstream from the river that passes through the settlement of Tambakrejo Village. It can be assumed that there is a high possibility of Pb content originating from plastic waste and ship fuel from fishing boats that can pollute the Clungup Mangrove Conservation area. According to previous studies, Clungup Mangrove Conservation has a lead content in water of 0.0015 mg/l in 2022 [13]. Based on sample testing, Pb levels in soil sediments in the Clungup Mangrove Conservation area conducted with three repetitions are shown in Table 2.

Samples name (10th May 2023)	Replicated	Pb concentration (ppm ± SE)	
	1	5,7675 ± 0.079	
Sediment	2	5,8602 ± 0.079	
	3	6,0365 ± 0.079	
Average		5,8881 ± 0.079	

Table 2. Pb levels in soil sediments at Clungup Mangrove Conservation

* Note can be added, if necessary, to the bottom of the table. Consider adding note if you need to emphasize something in the table (Calibri 8pt)

The average Pb concentration in the sediment was 5.8881 ppm \pm 0,079. When compared to previous research by Retnaningdyah et al. (2022) [13], the lead level of 0,0015 ppm \pm 0,079 in water was lower than the lead levels in the tested sediments. According to Nurbarasamuma et al. (2022) [25], heavy metals easily bind to organic matter and settle to the bottom of the waters together with sediments. This results in a higher heavy metal content in the sediment than that in wa-ter.

According to the Law of the Republic of Indonesia (2009), quality standards aim as a basis for critical limits or values of living things, substances, energy, components, or pollutants whose presence in certain natural resources can be interpreted as environmental elements. Lead is carcinogenic and toxic; therefore, if it exceeds the quality standard, it can have a direct impact on living things. The quality standard in Indonesia was based on a review by Brooks (1992) [4]. This indicates that the maximum limit of Pb in soil is 100 ppm ± SE in a joint study by the Ministry of State for Population and Environment of Indonesia and Dalhousie University, Canada. The standard limits of Pb levels in soil from several countries are presented in Table 3.

Table 3. Pb levels in soil sediments at Clungup Mangrove Conservation

Standard limits				
Country	Years	ppm (mg/kg)		
Australia	2012	300		
Canada	2009	200		
China	2015	80		
Germany	2007	1000		
Tanzania	2007	200		
Netherlands	2007	530		
New Zealand	2012	160		
USA	2014	200		

*note: EPAA 2012, CME 2009, EPMC 2015, EEA 2007, TMS 2007, NZME 2012 & US EPA 2014 [26]

Based on the analysis of soil sediment sample testing in the Clungup Mangrove Conservation area, Pb levels are relatively low from the threshold or quality standards of several major countries in the world and Indonesia's own quality standards that were carried out in 1997. The lead level in the Clungup Mangrove Conservation area is only 5.8881 ppm \pm 0,079, which is about 0.5-6% of the quality standards owned by several countries, which means that lead metal has not polluted the Clungup Mangrove Conservation area and the level of pollution is said to be very low.

3.1. Lead levels in Ceriops tagal and Rhizophora apiculate

Based on sample testing, Pb levels in the roots and leaves of *Rhizophora apiculata* and *Ceriops tagal* mangrove plants in the Clungup Mangrove Conservation area conducted with three replicates are presented in Table 4.

Pb samples concentration (ppm ± SE)			
Rhizophora apiculata		Ceriops tagal	
Root	Leaf	Root	Leaf
1.4096 ± 0.0913	0.6345 ± 0.098	2.3521 ± 0.1675	0.7799 ± 0.0303
1.7135 ± 0.0913	0.4268 ± 0.098	2.6026 ± 0.1675	0.7187 ± 0.0303
1.6379 ± 0.0913	0.7632 ± 0.098	2.9307 ± 0.1675	0.6756 ± 0.0303
1.5870 ± 0.0913	0.6081 ± 0.098	2.6285 ± 0.1675	0.7247 ± 0.0303
	Root 1.4096 ± 0.0913 1.7135 ± 0.0913 1.6379 ± 0.0913	Rhizophora apiculataRootLeaf 1.4096 ± 0.0913 0.6345 ± 0.098 1.7135 ± 0.0913 0.4268 ± 0.098 1.6379 ± 0.0913 0.7632 ± 0.098	Rhizophora apiculata Composition Root Leaf Root 1.4096 ± 0.0913 0.6345 ± 0.098 2.3521 ± 0.1675 1.7135 ± 0.0913 0.4268 ± 0.098 2.6026 ± 0.1675 1.6379 ± 0.0913 0.7632 ± 0.098 2.9307 ± 0.1675

 Table 4. Pb levels in soil sediments at Clungup Mangrove Conservation

Based on the test results, lead levels in the roots of *Ceriops tagal* averaged 2.6285 ppm \pm 0.1675 higher than those in the roots of *Rhizophora apiculata*, which only absorbed 1.587 \pm 0.0913. *Ceriops tagal* is suspected to be an accumulator plant that can absorb metals from the soil at high concentrations. Pb levels in *Ceriops tagal* leaves had an average value of 0.7247 ppm \pm 0.0303, then by *Rhizophora apiculata* leaves with an average Pb level of 0.6081 ppm \pm 0.098. When compared, the Pb levels in both plants are known to be higher in *Ceriops tagal* leaves.

Mangrove plants can absorb and stabilize heavy metal elements that exist in the vicinity. Based on the testing of lead levels that have been carried out on leaf root samples of mangrove plants, *Rhizophora apiculata* and *Ceriops tagal* species have elemental contents in each part of the leaves and roots, as shown in Table 4.3 which has been presented. The presence of Pb in the roots and leaves of *Ceriops tagal* and *Rhizophora apiculata* proves that these species possess accumulator ability. The ability to absorb metal concentrations is different in each type of mangrove, so mangroves act as metal accumulators in coastal seas [9].

In mangrove plants, absorption occurs in the roots; therefore, it is inevitable that the lead content in the roots will be higher than that in the leaves. Mangroves absorb heavy metals in water via their roots, and the absorption process is called rhizofiltration. Mangrove roots are directly exposed to pollutants and are in direct contact with water and soil sediments [27].

3.2. Phytoremediation

BCF and TF calculations were conducted to determine the ability of *Rhizophora apiculata* and *Ceriops tagal* to absorb and translocate lead metals in their bodies. The results of the BCF and TF calculations are presented in Table 5.

Parameters	Rhizophora apiculata	Ceriops tagal
Bio Concentration Factor (BCF)	0.2695 ppm ± 0.0064	0.4464 ppm ± 0.0297
Translocation Factor (TF)	0.3832 ppm ± 0.0106	0.2757 ppm ± 0.0172
Phytoremediation (FTD)	-0.1137 ppm ± 0.0166	0.1707 ppm ± 0.0461

Table 5. Pb levels in soil sediments at Clungup Mangrove Conservation

According to Manikasari et al. (2018) [28] plants 0that have phytoremediation ability of plants can be determined using the calculation of bioconcentration factors (BCF) and Translocation Factors (TF). Based on the BCF calculation that has been done, the BCF result of *Ceriops tagal* is higher than that of *Rhizophora apiculata* with BCF value of *Ceriops tagal* of 0.4464 ppm \pm 0.0297and *Rhizophora apiculata* of 0.2695 ppm \pm 0.0064. However, both BCF values (BCF < 1) indicate that *Ceriops tagal* and *Rhizophora apiculata* fall into the category of excluder plants for Pb. The nature of plants that limits the absorption of heavy metals in the environment, both sediment and water, is an excluder, but when entering the plant body, heavy metals can be easily translocated to other parts of the plant's growth or biomass [22]. According to Manikasari et al. (2018) [28], mangrove vegetation density affects the concentration of Pb metal in the water and shows a positive coefficient value. This means that the higher the absolute density of mangrove vegetation, the higher the concentration of heavy metals in the water. Because the water trapped in the roots is surface water, the particulate form of heavy metals causes them to be trapped in root sections. Therefore, the

ophora apiculata, so it cannot be denied that the BCF of Ce

denser the root conditions, the higher the metal content trapped in the plant area. This can be seen in Figure 3, where the root conditions in *Ceriops tagal* are denser than *those in Rhizophora apiculata*, so it cannot be denied that the BCF of *Ceriops tagal* roots is higher.

Figure 3. Research sampling points on Clungup Mangrove Conservation (CMC)

TF calculations that have been done obtained TF value *Ceriops tagal* lower than *Rhizophora apiculata* with TF value *Ceriops tagal* of 0.2757 ppm \pm 0.0172 and *Rhizophora apiculata* of 0.3832 ppm \pm 0.0106, meaning that the transloca-tion ability of *Rhizophora apiculata* better than *Ceriops tagal*. However, both TF values (TF < 1) indicate that *Ceriops tagal* and *Rhizophora apiculata* belong to the category of phytostabilized plants. Phytostabilization is the termination of heavy metals in soil and water through absorption and accumulation by roots (rhizosphere) so that heavy metals do not enter other parts of the plant stem. The assumption is that plants do not translocate heavy metals from the roots to other tissues, such as leaves and stems, in large quantities [9]. In addition, Analuddin et al. (2017) [29], R. apiculata leaves can absorb and store heavy metals. The accumulation of heavy metals in the leaves of *Rhizophora apiculata* is a form of high TF that shows the adaptability of the plant in overcoming the toxicity of Pb in its body.

This means that *Rhizophora apiculata* and *Ceriops tagal* work by inhibiting metal mobility in sediment. After measuring BCF and TF, the phytore-mediation (FTD) of the two species can be determined to determine which one is better used for phytoremediation. A comparison of the measurement results of the phytoremediation values of *Rhizophora apiculata* and *Ceriops tagal* plants is presented in Figure 4.

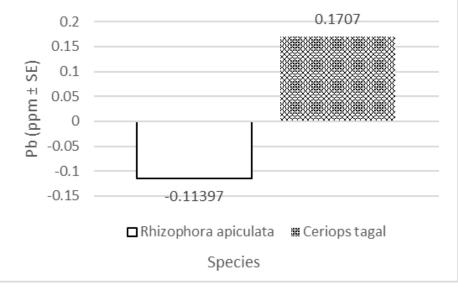


Figure 4. Research sampling points on Clungup Mangrove Conservation (CMC)

Physiologically, when there are high concentrations of heavy metals in sediment, mangroves reduce the uptake of heavy metals by dilution or dilution of toxins (Wulandari et al., 2018). For example, Khairuddin et al. (2018) [10], *Rhizophora apiculata* can be used as a toxic countermeasure by weakening the toxic effect through dilution; however, in the calculation of phytoremediation type, *Ceriops tagal* 0.1707 ppm \pm 0.0461 was greater than that of *Rhizophora apiculata*(-0.1137 ppm \pm 0.0166). The calculation shows that the superior absorption potential is owned by *Ceriops tagal*, while the *Rhizophora apiculata* species is better at neutralizing heavy metals in aquatic sediments.

4. Conclusion

The level of lead in the sedimentation of the Clungup Mangrove Conservation area is only 5.8881 ppm \pm 0,079, this means that lead metal has not polluted the Clungup Mangrove Conservation area, and the level of pollution is said to be very low compared to the quality standards of several countries. Measurement of lead levels in the roots of Ceriops tagal was 2.6285 ppm ± 0,1675 higher than that in the roots of *Rhizophora apiculata* plants, which only absorbed 1.587 ppm ± 0,0913. Pb levels in Ceriops tagal leaves had an average value of 0.7247 ppm ± 0,0303, then in *Rhizophora apiculata* leaves had an average Pb level of 0.6081 ppm ± 0,098. The Bio Concentration Factor (BCF) value of *Ceriops tagal* is higher than that of Rhizophora apiculata with a BCF value of 0.4464 ppm ± 0.0297 for Ceri-ops tagal and 0.2695 ppm \pm 0.0064 for *Rhizophora apiculata*. However, both BCF values (BCF < 1) indicated that the excluder plants were exposed to lead metal. The value of Translocation Factors (TF) that has been done obtained the value of TF Ceriops tagal lower than Rhizophora apiculata with TF Ceriops tagal value of 0. 2757 \pm 0.0172 and Rhizophora apiculata of 0. 3832 \pm 0.0106. However, TF values in both species (TF < 1) indicate the phytostabilized plant category. Phytoremediation (FTD) type Ceriops tagal 0.1707 ppm \pm 0.0461 greater than the type of Rhizophora apiculata -0.1137 ppm ± 0.0166, indicating better potential for use as a phytoremediation plant in the Clungup Mangrove Conser-vation mangrove type Ceriops tagal.

Author Contributions

FAC: Writing - Review & Editing, Conceptualization, Supervision: **MC:** Review & Editing, Conceptualization, Supervision; and **SIP**: Conceptualization, Methodology, Software, Investigation, Writing - Review & Editing.

Conflicts of interest

There are no conflicts to declare.

Acknowledgements

We would like to thank the Clungup Mangrove Concervation for granting research permission in the area.

References

- 1. Nursabrina, A.; Joko, T.; Septiani, O. Kondisi Pengelolaan Limbah B3 Industri Di Indonesia Dan Potensi Dampaknya: Studi Literatur. *J. Ris. Kesehat. Poltekkes Depkes Bandung* **2021**, *13*, 80–90, doi:10.34011/juriskesbdg.v13i1.1841.
- 2. Malik, D.P.; Yusuf, S.; William, I. Analisis Kandungan Logam Berat Timbal (Pb) Pada Air Laut Dan Sedimen Di Perairan Tanggul Soreang Kota Parepare. *J. Ilm. Mns. Dan Kesehat.* **2021**, *4*, 135–145.
- Ulumudin, M.M.; Purnomo, T. Analisis Kandungan Logam Berat Timbal (Pb) pada Tumbuhan Papirus (Cyperus papyrus L.) di Sungai Wangi Pasuruan analysis of the heavy metal content of Lead (Pb) in papyrus (Cyperus papyrus L.) in Wangi River Pasuruan. *Lentera Bio* 2022, 11, 273–283.
- 4. Brooks, D.B. Sustainable Energy: An Initial Policy Assessment for Indonesia Environmental Management Development

in Indonesia Project (EMDI); Halifax, 1992;

- 5. Anisyah, A.U.; Joko, T.; Nurjazuli Studi Kandungan Dan Beban Pencemaran Logam Timbal (Pb) Pada Air Balas Kapal Barang Dan Penumpang Di Pelabuhan Tanjung Emas Semarang. *J. Kesehat. Masy.* **2016**, *4*, 843–851.
- Yolanda, S.; Armansyah, T.; Balqis, U.; Fahrimal, Y. Pengaruh Paparan Timbal (Pb) Terhadap Histopatologis Insang Ikan Nila (Oreochromis Nilloticus) The Effect Of Lead (Pb) Exposure To The Histopathology Of Nile Tilapia (Oreochromis Nilloticus) Gill. JIMVET 2017, 1, 736–741.
- 7. Ratnawati, R.; Fatmasari, R.D. Fitoremediasi Tanah Tercemar Logam Timbal (Pb) Menggunakan Tanaman Lidah Mertua (Sansevieria Trifasciata) Dan Jengger Ayam (Celosia Plumosa). *AL-ARD J. Tek. Lingkung.* **2018**, *3*, 62–69.
- 8. Kafle, A.; Timilsina, A.; Gautam, A.; Adhikari, K.; Bhattarai, A.; Aryal, N. Phytoremediation: Mechanisms, plant selection and enhancement by natural and synthetic agents. *Environ. Adv.* **2022**, *8*, doi:10.1016/j.envadv.2022.100203.
- 9. Elfrida, E.; Setyoko, S.; Indriaty, I. Analisis Serapan Logam Pb, Cu dan Zn pada Tumbuhan Buguiera gymnorriza dan Rhizophora apiculata di Hutan Mangrove Kuala Langsa. *Sainmatika J. Ilm. Mat. Dan Ilmu Pengetah. Alam* **2020**, *17*, 117, doi:10.31851/sainmatika.v17i2.3749.
- 10. Khairuddin; Yamin, M.; Syukur, A. Analisis Kandungan Logam Berat pada Tumbuhan Mangrove Sebagai Bioindikator di Teluk Bima. *J. Biol. Trop.* **2018**, *18*, 69–79.
- 11. Sanadi, T.H.; Schaduw, J.N.; Tilaar, S.O.; Mantiri, D.; Bara, R.; Pelle, W. Analisis Logam Berat Timbal (Pb) Pada Akar Mangrove Di Desa Bahowo Dan Desa Talawaan Bajo Kecamatan Tongkaina (Analisis Of Heavy Methal Lead (Pb) In Mangrove Roots In Bawoho Village And Talawaan Bajo Village, Tongkaina District). *J. Pesisir Dan Laut Trop.* **2018**, *2*, 8– 18.
- 12. Imaduddien, M.R.; Krisnadi Konservasi Mangrove Oleh Masyarakat Pesisir Malang Selatan 2012-2016. *Historia Santiago*. **2020**, *2*, 215–234.
- 13. Retnaningdyah, C.; Febriansyah, S.C.; Hakim, L. Evaluation of the quality of mangrove ecosystems using macrozoobenthos as bioindicators in the Southern Coast of East Java, Indonesia. *Biodiversitas* **2022**, *23*, 6480–6491, doi:10.13057/biodiv/d231247.
- 14. Malau, R.; Azizah, R.; Susanto, A.; Santosa, G.W.; Irwani, I. Kandungan Logam Berat Timbal (Pb) Pada Air, Sedimen, Dan Rumput Laut Sargassum sp. Di Perairan Teluk Awur, Jepara. *J. Kelaut. Trop.* **2018**, *21*, 155, doi:10.14710/jkt.v21i2.3010.
- 15. Marasabessy, R.N.; Fesanrey, W.; Ambon, A.F.; Susiati Kondisi Lamun di Perairan Dusun Ory Pulau Haruku Kabupaten Maluku Tengah Seagrass Condition in the Waters of Ory Village, Haruku Island, Central Maluku District. *J. Perikan. Dan Kelaut.* **2022**, *27*, 227–234.
- 16. Samman, A.; Pertiwi, A.R.T.; Wahono, B. Hubungan C-Organik dengan Konsentrasi Merkuri pada Sedimen Hutan Mangrove di Kecamatan Kao Teluk, Halmahera Utara. *J. Sumberd. Kelaut. Dan Perikan.* **2013**, *1*, 115–124.
- 17. Rinawati, D.; Sofiatun Analisis Logam Berat Pada Perairan Hutan Mangrove Di Kabupaten Tangerang. *J. Med.* **2018**, *5*, 48–59.
- 18. Testi, E.H.; Soenardjo, N.; Pramesti, R. Logam Pb pada Avicennia marina Forssk, 1844 (Angiosperms: Acanthaceae) di Lingkungan Air, Sedimen, di Pesisir Timur Semarang. *J. Mar. Res.* **2019**, *8*.
- 19. Suwandewi, A.A.S.I.A.; Eka Suprihatin, I.; Manuntun Manurung, dan Akumulasi Logam Kromium (Cr) Dalam Sedimen, Akar Dan Daun Mangrove Avicennia Marina Di Muara Sungai Badung. *J. Kim.* **2013**, *7*, 181–185.
- 20. Ismail, I.; Mangesa, R.; Irsan Bioakumulasi Logam Berat Merkuri (Hg) Pada Mangrove Jenis Rhizophora Mucronata Di Teluk Kayeli Kabupaten Buru. *J. Biol. Sci. Educ.* **2020**, *9*, 139–152.
- 21. Dewi, L.; Hadisoebroto, G.; Anwar, K. Penentuan Kadar Logam Timbal (Pb) Dan Tembaga (Cu) Pada Sumber Air Di Kawasan Gunung Salak Kabupaten Sukabumi Dengan Metode Spektrofotometri Serapan Atom (SSA). *J. Sabdariffarma* **2021**, *9*, 15–24.
- 22. Rachmawati, R.; Yona, D.; Dyah Kasitowati, R. Potensi mangrove Avicennia alba sebagai agen fitoremediasi timbal (Pb) dan tembaga (Cu) di Perairan Wonorejo, Surabaya Potential of Avicennia alba as an agent of phytoremediation heavy metal (Pb and Cu) in Wonorejo, Surabaya. *J. Ilmu-Ilmu Perairan, Pesisir Dan Perikan.* **2018**, *7*, 227–236, doi:10.13170/depik.7.3.10555.
- 23. Tangahu, B. V; Sheikh Abdullah, S.R.; Basri, H.; Idris, M.; Anuar, N.; Mukhlisin, M. A review on heavy metals (As, Pb, and Hg) uptake by plants through phytoremediation. *Int. J. Chem. Eng.* **2011**, doi:10.1155/2011/939161.
- 24. Sugiyanto, R.A.N.; Yona, D.; Kasitowati, R.D. Analisis akumulasi logam berat timbal (Pb) dan kadmium (Cd) pada lamun Enhalus acoroides sebagai agen fitoremediasi di Pantai Paciran, Lamongan. In Proceedings of the Seminar Nasional Perikanan Dan Kelautan; 2016; Vol. 6, hal. 449–455.

- 25. Nurbarasamuma; Chaerul, M.; Anshari, E.; Deniyatno Pencemaran Logam Berat Hg, As, Cd Di Sedimen Sungai Langkowala Akibat Aktivitas Penambangan Kabupaten Bombana Sulawesi Tenggara (Heavy Metal Pollution Hg, As, Cd In Sediments Of The Langkowala River Due To Mining Activities Bombana Regency Southeast Sulawesi). J. Lingkung. Almuslim **2022**, 1, 1–7.
- 26. He, Z.; Shentu, J.; Yang, X.; Baligar, V.C.; Zhang, T.; Stoffella, P.J. Heavy Metal Contamination of Soils: Sources, Indicators, and Assessment. J. Environ. Indic. **2015**, *9*, 17–18.
- 27. Alzahrani, D.A.; Selim, E.M.M.; El-Sherbiny, M.M. Ecological assessment of heavy metals in the grey mangrove (Avicennia marina) and associated sediments along the Red Sea coast of Saudi Arabia. *Oceanologia* **2018**, *60*, 513–526, doi:10.1016/j.oceano.2018.04.002.
- 28. Manikasari, G.P.; Mahayani, N.P.D. Peran Hutan Mangrove Sebagai Biofilter Dalam Pengendalian Polutan Pb Dan Cu Di Hutan Mangrove Sungai Donan, Cilacap, Jawa Tengah. *J. Nas. Teknol. Terap.* **2018**, *2*, 105–117.
- 29. Analuddin, K.; Sharma, S.; Jamili; Septiana, A.; Sahidin, I.; Rianse, U.; Nadaoka, K. Heavy metal bioaccumulation in mangrove ecosystem at the coral triangle ecoregion, Southeast Sulawesi, Indonesia. *Mar. Pollut. Bull.* **2017**, *125*, 472–480, doi:10.1016/j.marpolbul.2017.07.065.